

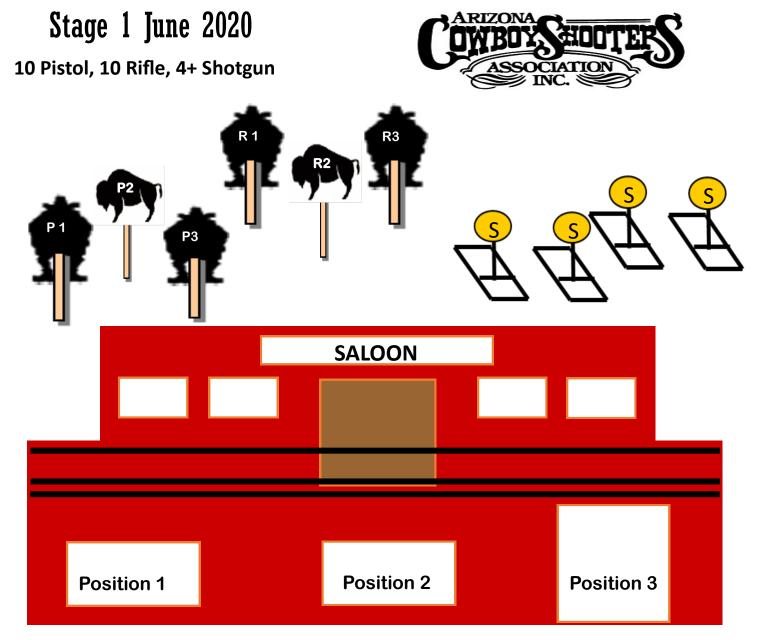
The only thing worse than being bad is spending eternity being good......



60 Pistol 60 Rifle 24+ Shotgun June 13, 2020

Please help each other remember we are using

Social Distancing guidelines



Start at the ready from any position, rifle loaded with 10 rounds staged any where safe, open and empty shotgun staged anywhere safe, pistols loaded with 5 rounds each and holstered

To signify ready shooter says "My Uncle's mean when he's drunk"

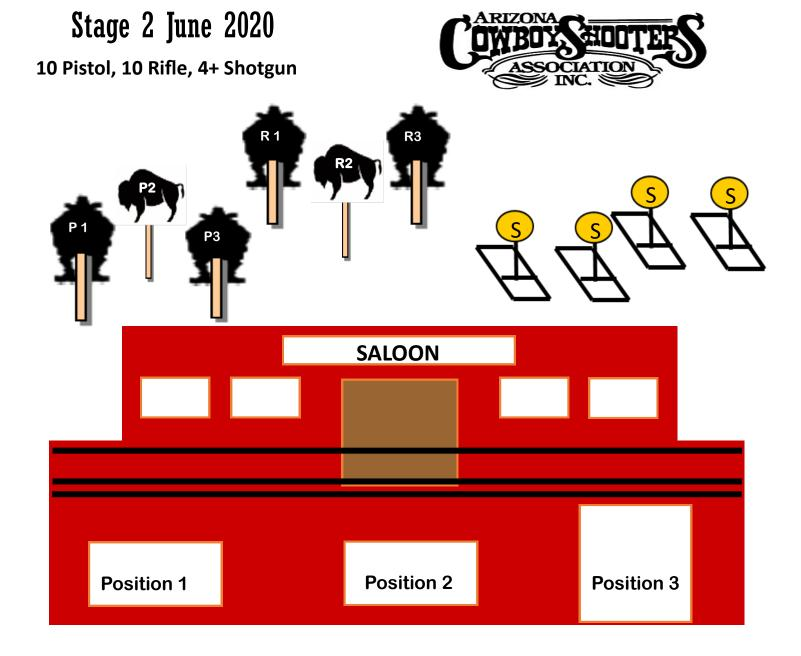
Stage may be shot in any order, but rifle cannot be last.

Position 1: With pistols engage P1- P3 in a 2-1-2 sweep for 5 rounds, then repeat instruction for 5 rounds. Shooter may start from either end for each sweep.

Position 2: With rifle using same instructions as pistol engage R1 through R3. Make rifle safe.

Position 3: With shotgun, engage 4 shotgun targets any order. Make shotgun safe.

Note: At the ready is defined as standing any way shooter chooses, not touching guns or ammo.



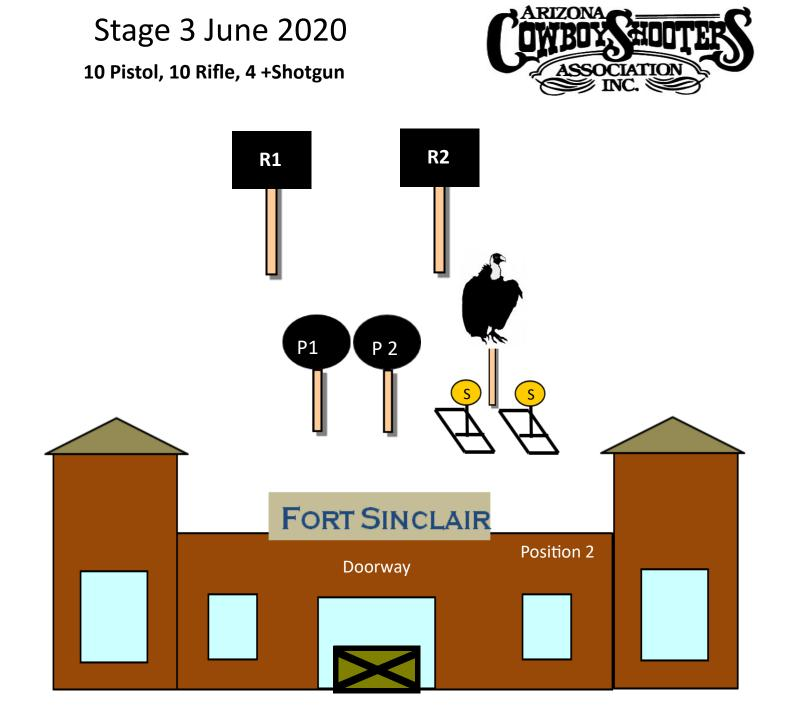
Start at position 1 or 3. Rifle loaded with 10 rounds staged any where safe. Open and empty shotgun in hands (starting at Pos 3) or staged anywhere safe. Pistol or pistols loaded with 5 rounds each, in hand(s) (starting at Pos 1) or holstered.

To signify ready shooter says "I have no Mother"

Position 1: With pistols engage P1- P3 in a double tap Nevada sweep for 10 rounds. Shooter may start from either end.

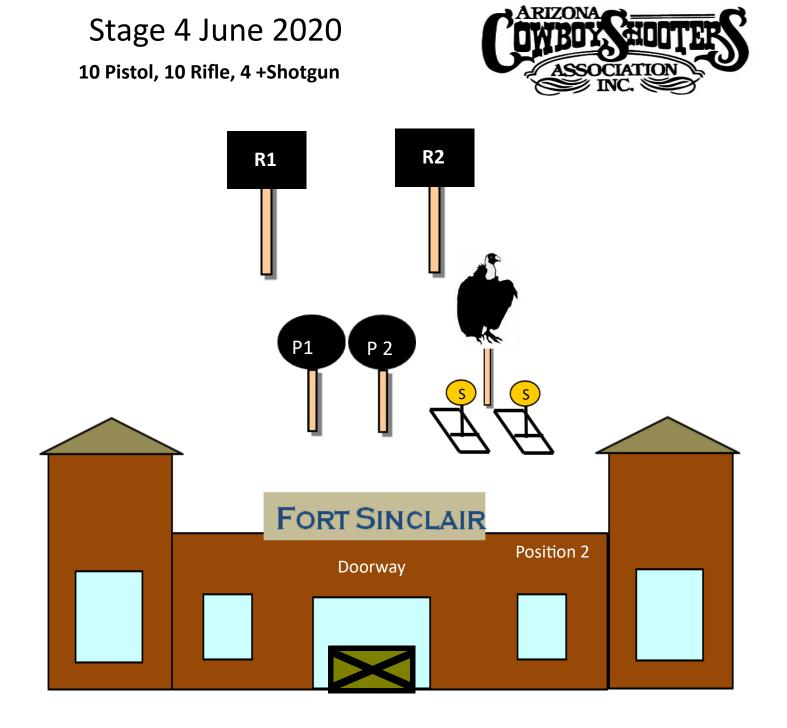
Position 2: With rifle using same instructions as pistol engage R1 through R3. Make rifle safe.

Position 3: With shotgun, engage 4 shotgun targets any order. Make shotgun safe.



Start in doorway, hands on hat. Open, empty shotgun and rifle staged on box, pistols loaded with 5 rounds each and holstered. Stage may be shot in any order but rifle can't be last. All guns are shot from Position 1 in doorway.

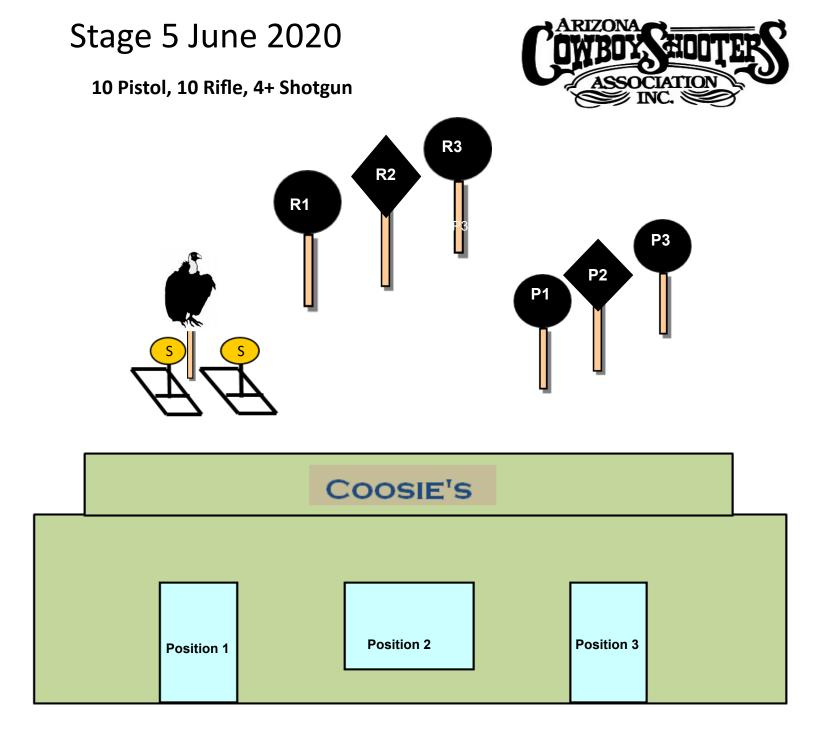
To signify ready, shooter says "**I guess I'm one of you now**" From Position 1 with rifle, alternate on R1 and R2 for 10 rounds. Engage P1 and P2 targets with same instructions as rifle. Engage 2 KD and fixed target for a total of 4 rounds. <u>No double tap</u> on fixed target.



Start in doorway at Position 1, rifle loaded with 10 rounds in hands. Open, empty shotgun staged in the fort anywhere safe, pistols loaded with 5 rounds each and holstered.

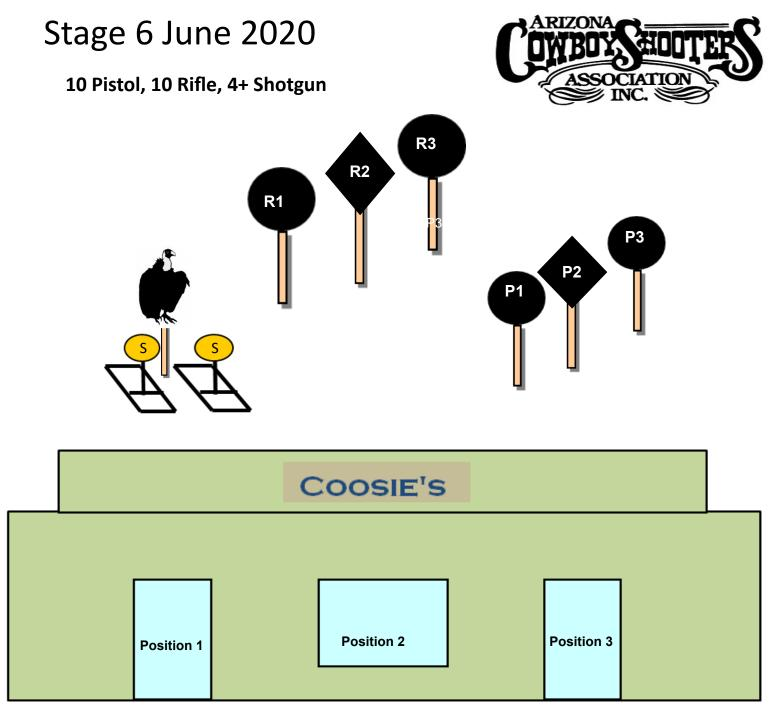
To signify ready, shooter says "**I wouldn't count on it**" From doorway with rifle, engage R1 and R2 in a Cheap Progressive Sweep for 10 rounds. May start on either target. Make rifle safe. With pistols engage P1 and P2 with same instructions as rifle.

From Position 2 with shotgun, engage 2 KD and buzzard target for a total of 4 rounds. <u>No double tap</u> on buzzard target. <u>Cheap Progressive Sweep</u>: 1 on left, 2 on right, 3 on left, 4 on right or start on right target.



Start at Position 2, with rifle in hands. Either position 1 or 3 may be last. To signify ready shooter says: "**Please stop throwing knives at our church**."

From Position 1 with shotgun, engage 2 KD and fixed target for a total of 4 rounds. <u>No</u> <u>double tap</u> on fixed target. From Position 2 with rifle, sweep R1– R3 once each starting at either end, <u>then</u> double tap R2 and repeat for total of 10 rounds. From Position 3 with pistols, repeat rifle instructions on P1-P3.



Start at Position 1 shotgun in hands or position 3 hand or hands on pistol or pistols. Stage may be shot right to left or left to right. To signify ready shooter says: "**It's a long way from your heart**."

From Position 1 with shotgun, engage 2 KD and fixed target for a total of 4 rounds. <u>No</u> <u>double tap</u> on fixed target. From Position 2 with rifle, engage R1– R3, triple tapping R2 then single tap on R1 and R3. Repeat for total of 10 rounds. From Position 3 with pistols, repeat rifle instructions on P1-P3.